# HOWARD COUNTY LOCAL HEALTH IMPROVEMENT COALITION

#### January 24, 2019

Maura Rossman, M. D., Health Officer Howard County Health Department

sler, M.S., C.H.E.S.®, Director unty Local Health Improvement Coalition

HOWARD COUNTY HEALTH DEPARTMENT Promote. Preserve. Protect.

Howard County LHIC

#### PURPOSE, AGENDA & APPROVAL OF MINUTES

GOAL: Provide coalition members with a preview of 2018 HCHAS results; educate coalition members on Howard County's harm reduction approaches to promote health and well-being; and, train coalition members how to recognize the signs and symptoms of an opioid overdose and how to respond to an overdose appropriately.

www.hclhic.org


AGENDA:


- A. Member Announcements
- B. 2018 HCHAS Results and Community Health Needs Preview
- C. Healthy Meeting Stretch Break
- D. Priority Area Updates

Promote. Preserve. Protect.

- E. Reducing Harm, Improving Health in Howard County
- F. Overdose Prevention and Response/Narcan Training

@hclhic 🔽 🚺










## HCLHIC PRIORITY MID-YEAR HIGHLIGHTS OPEN ENROLLMENT 2019

Jurisdiction	2018 Total	2019 Total	% Change
	11/1/17 through end of enrollment on 12/22/17	11/1/18 through end of enrollment on 12/15/18	
New Enrollees	45,562	40,870	-10%
Baltimore	20,603	20,547	-0.3%
Baltimore City	10,305	10,061	-2%
Howard	9,506	9,458	-1%
Montgomery	41,585	41,763	+0.4%
Prince George's	22,424	22,674	+1%
Total	153,571	156,963	+2%
Financial Help			
With Federal Advance Premium Tax Credits	121,400	124,541	+3%
Without Advance Premium Tax Credits	32,171	32,422	+0.8%
Promote. Preserve. Protect. www.hclhic.org		hic.org	@hclhic 🔽 f








## ADDITIONAL FY 19 MID-YEAR HIGHLIGHTS: • MHFA Mid-Year 61.8% capacity reached (2017 baseline 52.2%) Increased by 9.6% • CDSME Mid-Year 81.6% capacity reached (2017 baseline 56.1%) Increased by 25.5%

- Stepping On Mid-Year 86.7% capacity reached (2017 baseline 72%) Increased by 14.7%
- •Powerful Tools for Caregivers Mid-Year 66.7% capacity reached (2017 baseline 54.2%) Increased by 12.5%
- •255 educated on fall prevention and fire safety through HCDFRS home safety visits-
- Food Assistance and Nutrition Education Directory Developed



# \_\_\_\_\_





## NEXT STEPS & FUTURE MEETINGS

2018-19 Full HCLHIC Quarterly Meeting Dates

April 25, 2019 June 27, 2019 8:30 am - 10:30 am (TBD) 8:30 am - 10:30 am (HCHD)

\*Please note calendar invitations will be sent two weeks prior so please mark your calendars now to save the dates.

ALL HCLHIC Members and Guests are invited to participate in a FREE Brief Overdose Prevention and Response Training immediately following this meeting in the Potomac Room Across the Hall.

Promote. Preserve. Protect. www.hclhic.org